

PAC series

The PAC series is a range of professional AC/DC current clamps.

There are two different jaw designs available for clamping cables and small busbars.

The PAC series clamps operate on the Hall effect principle, allow current measurement up to 1500 A DC and 1000 A AC. The electronics and the batteries are all located in the clamp handles. There are two sensitivity levels available: 1 mV/A and 10 mV/A.

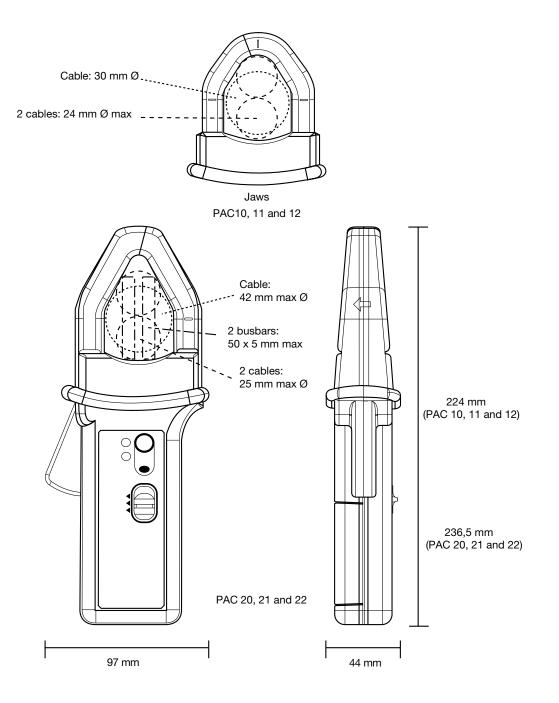
A push button operates the automatic DC zeroing on models PAC 11, 12, 21 and 22.

Models PAC 10 and PAC 20 have potentiometer-operated zero adjustment.

TRMS measurement with the DC component is possible using a multimeter or power meter with suitable capabilities.

Models PAC 12 and PAC 22 are designed for use with oscilloscopes and other BNC-input instruments.







Current	400 A AC 600 A DC
Output	1 mV/A

Description

Model PAC10 operates using the Hall effect, for precise measurement of AC or DC currents.

It has a mV output so that a direct reading may be made on a multimeter or logging equipment, etc.

Electrical specifications

Current calibres:

0.5 A AC to 400 A AC (600 A peak) 0.5 A AC to 600 A DC

Output signal: 1 mV/A

Accuracy⁽¹⁾:

Current range	1 A100 A	100 A400 A
Accuracy in % of output signal	1.5 % ± 1 mV	2 % 400 A 600 A DC: 2.5 %

Phase shift (1):

Current range	10 A 200 A	200 A 400 A
Phase shift 45 Hz65 Hz	< 2.5°	< 2°

Overload:

2000 A DC and 1000 A AC up to 1 kHz

Bandwidth:

DC...5 kHz Noise: DC at 1 kHz: < 1 mV DC at 5 kHz: < 1.5 mV 0.1 Hz at 5 kHz: < 500 μ V

Load impedance:

1 M Ω and \leq 100 pF Insertion impedance:

 $0.39~\text{m}\Omega$ at 50 Hz, 58 m Ω at 1000 Hz

Rise time and fall time:

< 100 μ s from 10 % to 90 % of the voltage value

Operating voltage: 600 V rms

Common mode voltage: 600 V rms

Influence of adjacent conductor:

< 10 mA/A at 50 Hz

Influence of conductor position in jaws: 0.5 % of the reading

Battery:

9 V alkaline (NEDA 1604 A, IEC 6LR61)

Low battery signal: Green LED when the battery voltage > 6.5 V

Battery life:

120 hours with Alkaline battery

Mechanical specifications

Operating temperature: -10 °C to +55 °C

Storage temperature: -40 °C to +80 °C

Relative humidity for operation: +10 °C to +35 °C: 90 ± 5 % RH (without condensation) +40 °C to +55 °C: 70 ± 5 % RH (without condensation)

Influence of temperature: < 300 ppm/°K or 0.3 %/10 °K

< 0.3 A/°K

Influence of humidity: 10 % to 90 % RH at reference temperature: < 0.1 %

Operating altitude: 0 to 2,000 m

DC zero adjustment: ±12 A (10-turn potentiometer)

Max. jaw insertion capacity: 1 cable Ø 30 mm or 2 cables Ø 24 mm

Casing protection rating: IP30 in accordance with IEC 529

Drop test: 1 m on a 38 mm container of oak on concrete, test in accordance with IEC 1010

Shock resistance:

100 g, in accordance with IEC 68-2-27

Vibration resistance:

Test in accordance with IEC 68-2-6

22

Frequency range:

5 Hz to 15 Hz: amplitude: 1.5 mm 15 Hz to 25 Hz: amplitude: 1 mm 25 Hz to 55 Hz: amplitude: 0.25 mm

Self-extinguishing capability: Casing and jaws: UL94 V0

Dimensions:

 \cap

224 x 97 x 44 mm

Weight:

440 g

Colours:

Dark grey and red jaws

Output:

via 1.5 m double insulated cable with 4 mm male safety plug

Safety specifications

Electrical safety: double or reinforced insulation between the primary, the secondary and outer casing in accordance with IEC 1010-1-2 (indoor use). 600 V category III, pollution 2 300 V category IV, pollution 2


Electromagnetic compatibility (EMC): EN 50081-1: class B

EN 50082-2:

- Electrical discharge IEC 1000-4-2
- Radial field IEC 1000-4-3
- Fast transients IEC 1000-4-4
- Magnetic field at 50/60 Hz
- IEC 1000-4-8

(1) Conditions of reference: 18 °C at 28 °C, 20 % to 75 % RH, 48 to 65 Hz, external magnetic field < 40 A/m, no DC component, no current-carrying conductor nearby, centred test sample, charge \geq 1 M Ω and \leq 100 pF, reset to zero before measurement (only DC) DC to 65 Hz, batteries 9 V ±0.1 V ±

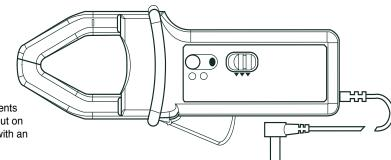
To order	Reference	
AC/DC current clamp model PAC10 with battery and user's manual AC/DC current clamp model PAC10 in carrying case with battery and user's manual	P01120070 P01120070D	



_____ **11.01** (1/1)___



Current	40 A AC	400 A AC	
	60 A DC	600 A DC	
Output	10 mV/A	1 mV/A	



Description

The PAC11 model accurately measures AC or DC currents using the Hall-effect principle. This clamp with mV output on BNC (direct reading on multimeters, etc.) is equipped with an automatic DC zero system.

Electrical specifications

Calibre	60 A	600 A
Current range	0.2 A 40 A (60 A peak) 0.4 A 60 A DC	0.5 A 400 A (600 A peak) 0.5 A 600 A DC
Output signal	10 mV/A	1 mV/A
% Accuracy of output signal (1)	0.5 A40 A: 1.5 % ±5 mV 40 A60 A DC: 1.5 %	0.5 A100 A: 1.5 % ±1 mV 100 A400 A DC: 2 % 400 A600 A DC: 2.5 %
Phase shift (4565 Hz) (1)	10 A20 A: < 3° 20 A40 A: < 2°	10 A100 A: < 2° 100 A400 A: < 1.5°
Noise	DC1 kHz: < 8 mV DC5 kHz: < 12 mV 0.1 Hz5 kHz: < 2 mV	DC1 kHz: <1 mV DC5 kHz: <1.5 mV 0.1 Hz5 kHz: <500 μV
Rise/fall time	≤ 100 µs from 10 % to 90 % of the voltage value	≤ 70 µs from 10 % to 90 % of the voltage value

Overload:

2000 A DC and 1000 A AC up to 1 kHz Bandwidth:

DC...10 kHz at -3 dB Load impedance:

 \geq 1 M Ω and \leq 100 pF

Insertion impedance:

0.39 m Ω at 50 Hz, 58 m Ω at 1000 Hz **Operating voltage:**

600 V rms

Common mode voltage: 600 V rms Influence of adjacent conductor:

< 10 mA/A at 50 Hz

Influence of conductor position in jaws: 0.5 % of the reading

Battery:

9 V alkaline (NEDA 1604 A, IEC 6LR61)

Low battery signal: Green LED when the battery voltage > 6.5 V

Battery life:

50 hours with Alkaline battery.

Overload indicator: Red LED Auto switch-off: 0 minute

Mechanical specifications

Operating temperature: -10 °C to +55 °C Storage temperature:

-40 °C to +80°C

Relative humidity for operation:

+10 °C to +35 °C: 90 ± 5 % RH (without condensation) +40 °C to +55 °C: 70 ± 5 % RH (without condensation)

Influence of temperature: < 300 ppm/°K or 0.3 %/10 °K < 0.3 A/°K

Influence of humidity: 10 % to 90 % RH at reference temperature: < 0.1 %

Operating altitude:

0 to 2,000 m DC zero adjustment:

Automatically operated by button (± 10 A)

Max. jaw insertion capacity:

1 cable Ø 30 mm or 2 cables Ø 24 mm or

2 busbars 31.5 x 10 mm Casing protection rating: IP30 in accordance with IEC 529

Drop test:

1 m on a 38 mm container of oak on concrete, test in accordance with IEC 1010

Shock resistance:

100 g, in accordance with IEC 68-2-27

Vibration resistance: Test in accordance with IEC 68-2-6

Frequency range:

5 Hz to 15 Hz: amplitude: 1.5 mm 15 Hz to 25 Hz: amplitude: 1 mm 25 Hz to 55 Hz: amplitude: 0.25 mm

Self-extinguishing capability: Casing and jaws: UL94 V0

Dimensions:

224 x 97 x 44 mm

Weight: 440 g

Colours:

Dark grey and red jaws

Output:

Via 1.5 m double insulated cable with 4 mm male safety plug

Safety specifications

Electrical safety:

double or reinforced insulation between the primary, the secondary and outer casing in accordance with IEC 1010-1-2 (indoor use). 600 V category III, pollution 2 300 V category IV, pollution 2

Electromagnetic compatibility (EMC):

EN 50081-1: class B

EN 50082-2:

- Electrical discharge IEC 1000-4-2
- Radial field IEC 1000-4-3
- Fast transients IEC 1000-4-4 - Magnetic field at 50/60 Hz
- IEC 1000-4-8

(1) Conditions of reference: 18° at 28°C, 20 to 75 % RH, 48 to 65 Hz, external magnetic field < 40 A/m, no DC component, no current-carrying conductor nearby, centred test sample, charge \geq 1 M Ω and \leq 100 pF, reset to zero before measurement (only DC) DC to 65 Hz, batteries 9 V ±0.1 V

To order	Reference
AC/DC current clamp model PAC11 with battery and user's manual AC/DC current clamp model PAC11 in carrying case with battery and user's manual	P01120068 P01120068D



:57

Oscilloscope clamp for AC/DC current Model PAC12

Current	40 A AC 60 A DC	400 A AC 600 A DC
Output	10 mV/A	1 mV/A

Description

The PAC12 model accurately measures AC or DC currents by using the Hall-effect principle.

This clamp with mV output on BNC (direct reading on oscilloscopes, etc.) is equipped with an automatic DC Zero system.

Electrical specifications

Current calibres:

0.2 A AC...40 A AC (60 A peak) / 0.4 A DC...60 A DC 0.5 A AC...400 A AC (600 A peak) / 0.5 A DC...600 A DC

Output signal:

10 mV AC+DC / A AC+DC (0.6 V for 60 A) 1 mV AC+DC / A AC+DC (0.6 V for 600 A)

Accuracy and phase shift (1):

■ 60 A calibre

Primary current	0.5 A10 A	10 A20 A	20 A40 A	40 A60 A (only DC)
Accuracy in % of output signal	≤ 1.5 % + 5 mV	≤ 1.5 % + 5 mV	≤ 1.5 % + 5 mV	≤ 1.5 %
Phase shift	Not specified	≤ 3°	≤ 2.2°	-

■ 600 A calibre

Primary current	0.5 A10 A	10 A100 A	100 A300 A	300 A…400 A	400 A600 A (only DC)
% Accuracy of output signal	≤ 1.5 % + 1 mV	≤ 1.5 % + 1 mV	≤2%	≤2%	≤ 2.5 %
Phase shift	Not specified	≤ 2.2°	≤ 2.2°	≤ 1.5°	-

Bandwidth:

DC...10 kHz (-3 dB) (depending on current value)

Rise/fall time from 10 % to 90 %:

29 µs

10 % delay time:

15 µs

Insertion impedance (at 400 Hz / 10 kHz): < 2.7 m Ω / < 72 m Ω

Maximum currents:

3000 A DC or 1000 A AC continuous for a frequency \leq 1 kHz (limitation proportional to the inverse of one third of the frequency above that)

DC zero adjustment:

- Automatic
- 60 A calibre: ± 10 A in 25 to 40 mA increments
- 600 A calibre:
- ± 10 A in 25 to 40 mA increments

Typical output noise level (peak-peak) from DC to 100 kHz:

■ 60 A calibre: DC to 1 kHz: ≤ 8 mV or 0.8 A DC DC to 5 kHz: ≤12 mV or 1.2 A DC 0.1 Hz to 5 kHz: ≤ 2.0 mV rms or 0.2 A rms ■ 600 A calibre: DC to 1 kHz: ≤ 1 mV or 1 A DC DC to 5 kHz: ≤ 1.5 mV or 1.5 A DC 1 Hz to 5 kHz: ≤ 500 μ V rms or 0.5 A rms

Battery:

9 V alkaline (NEDA 1604A, IEC 6LR61)

Battery life:

50 hours typical **Typical consumption:**

10 mA typical / 14 mA max. Battery level indicator:

Green LED

Overload indicator:

Red LED indicates if measured current is too high for the selected range Influence of power supply voltage: ≤ 0.1 % of the reading

Influence of temperature:

Measurement: \leq 300 ppm/K or 0.3 % of output signal per 10 °K DC zero: 40 mA/10 °K

Influence of relative humidity: < 0.5 % of output signal

Influence of adjacent conductor at 23 mm:

 \leq 10 mA/A at 50 Hz

 $\cap \cap$

Influence of external field: ≤ 1.3 A pour 400 A/m

Influence of Ø 20 mm conductor position in jaws:

DC at 440 Hz: ≤ 0.5 % of the reading DC at 1 kHz: ≤ 1 % of the reading DC at 2 kHz: ≤ 3 % of the reading DC at 5 kHz: ≤ 10 % of the reading

Influence of frequency (2):

< 1 % of output signal from 65 Hz...440 Hz < 3.5 % of output signal from 440 Hz...2 kHz 3 dB % of output signal from 2 kHz...10 kHz

Common mode rejection:

> 65 dB A/V at 50 Hz

Remanence:

0 to 50 A DC: 0.8 A typical 0 to 100 A DC: 1.3 A typical 0 to 200 A A DC: 2.1 A typical 0 to 400 A A DC: 3.3 A typical 0 to 600 A A DC: 4.0 A typical



Oscilloscope clamp for AC/DC current Model PAC12

Mechanical specifications

Max. jaw opening: 31 mm Clamping capacity: Cables: Ø 30 mm Ø 24 mm x 2 Bars: 1 busbar 50 x 10 mm 2 busbars 31.5 x 10 mm 3 busbars 25 x 8 mm

3 busbars 25 x 8 mm 4 busbars 25 x 5 mm Output:

Coaxial cable 2 m long, terminated by an insulated BNC connector

Dimensions: 224 x 97 x 44 mm

Weight:

440 g with battery Operating temperature:

-10 °C to +55 °C

Storage temperature: -40 °C to +80 °C

Relative humidity for operation: 0 to 85 % RH with a linear decrease above 35 °C Operating altitude: 0 to 2,000 m Casing protection rating: IP40 (IEC 529)

Drop test: 1 m (IEC 68-2-32)

Shock resistance: 100 g / 6 ms / half-period (IEC 68-2-27) Protection against impacts:

IK04 0.5 J (EN 50102) Vibration resistance:

5-15 Hz: 1.5 mm peak 15-25 Hz: 1 mm peak 25-55 Hz: 0.25 mm peak (IEC 68-2-6)

Self-extinguishing capability: UL94 V2 Colours: Dark grey casing with red jaws

Safety specifications

Electrical safety:

Instrument with double insulation or reinforced insulation between the primary, the secondary and the grippable part located under the guard as per IEC 1010-1 & IEC 1010-2-032

- 600 V category III, pollution degree 2

- 300 V category IV, pollution degree 2

Electromagnetic compatibility (EMC): EN 50081-1: class B

EN 50082-2:

- Electrostatic discharge IEC 1000-4-2:
 4 kV in contact, performance criterion B
 8 kV in the air, performance criterion B
- Radiated field IEC 1000-4-3:
- 3 V/m level 2: influence < 5 % of measurement range
- Fast transients IEC 1000-4-4: 1 kV performance criterion B
- Magnetic field at the network frequency IEC 1000-4-8: field of 30 A/m at 50 Hz level 4

performance criterion A

- Conducted disturbances (IEC 1000-4-6): 3 V performance criterion A

(1) Conditions of reference: 23 °C ± 5 °K, 20 % at 75 % RH, power supply voltage 9 V ± 0.1 V DC sinusoidal signal with frequency of DC to 65 Hz, external magnetic field < 40 A/m, no DC components, no external conductor with circulating current, conductor centred for measurement, load impedance > 1 MΩ / < 100 pF.</p>

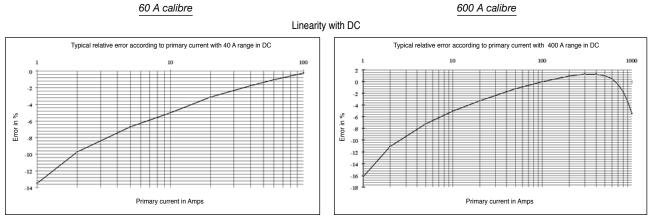
(2) Out of reference domain.

To order	Reference
AC/DC current clamp model PAC12 for oscilloscope with battery and user's manual	P01120072

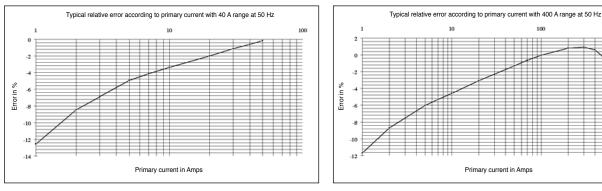


Oscilloscope clamp for AC/DC current . Model PAC12

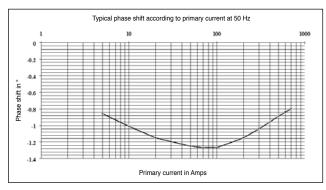
Curves



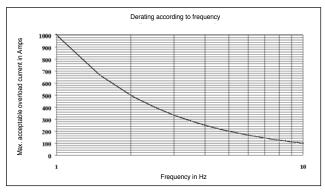
Linearity for AC



Phase shift



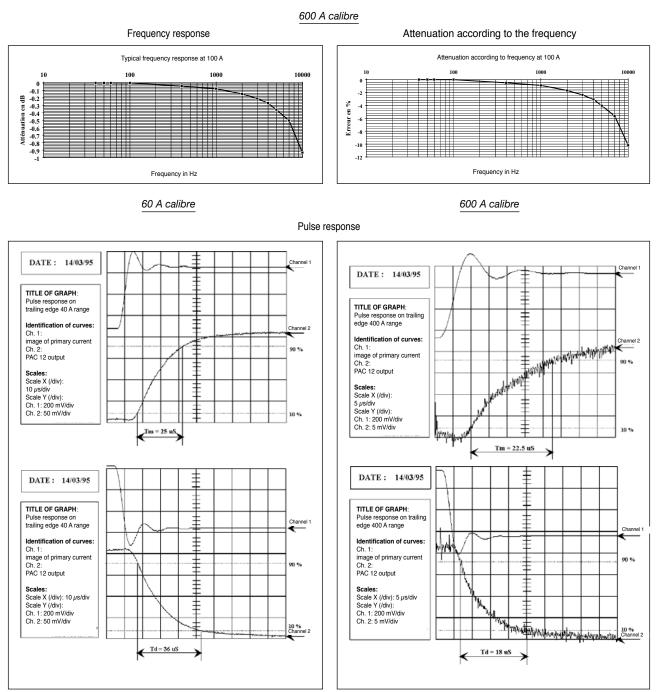
Limitation of measurable current according to the frequency





Oscilloscope clamp for AC/DC current_ Model PAC12

Curves





Current	1000 A AC
	1400 A DC
Output	1 mV/A

Description

The PAC20 model accurately measures AC or DC currents by using the Hall-effect principle.

This clamp has a mV output so that direct readings may be made with a multimeter or logging equipment, etc.

Electrical specifications

Current calibres:

0.5 A...1000 A AC (1400 A peak) 0.5 A...1400 A DC **Output signal:**

1 mV/A

Accuracy⁽¹⁾:

Current range	1 A100 A	100 A800 A	800 A1000 A
Accuracy in % of output signal	1.5 % ± 1 mV	2.5 %	4 % 1000 A1400 A DC: 4 %

Phase shift (1):

Current range	10 A 200 A	200 A 1000 A
Phase shift 45 Hz65 Hz	< 2.5°	< 2°

Overload:

3000 A DC and 2000 A AC up to 1 kHz Bandwidth:

DC...5 kHz

Noise: DC...1 kHz: < 1 mV DC...5 kHz: < 1.5 mV 0.1 Hz...5 kHz: < 500 μV

Load impedance:

 $> 100 \text{ k}\Omega \text{ at } 100 \text{ pF}$

Insertion impedance: 0.39 m Ω at 50 Hz, 58 m Ω at 1000 Hz

Rise/fall time:

Rise:

< 100 μs from 10 % to 90 % of the voltage value

Fall:

< 100 μ s from 10 % to 90 % of the voltage value

Operating voltage: 600 V rms

Common mode voltage:

600 V rms

Influence of adjacent conductor: < 10 mA/A at 50 Hz

Influence of conductor position in jaws: 0.5 % of the reading

Battery:

9 V alkaline (NEDA 1604 A, IEC 6LR61)

Low battery signal:

Green LED when the battery voltage > 6.5 V Battery life:

120 hours with Alkaline battery

Mechanical specifications

Operating temperature: -10 °C to +55 °C

Storage temperature: -40 °C to +80 °C

Relative humidity for operation: +10 °C to +35 °C: 90 ± 5 % RH

(without condensation) +40 °C to +55 °C: 70 ± 5 % RH (without condensation)

Influence of temperature:

< 300 ppm/°K or 0.3 %/10 °K < 0.3 A/°K

Influence of humidity: 10 %...90 % RH at reference temperature: < 0.1 %

Operating altitude: 0 to 2,000 m

Zero adjustment: ±12 A (10-turn potentiometer)

Max. jaw insertion capacity: 1 cable Ø 42 mm, 2 cables Ø 25.4 mm or 2

busbars 50 x 5 mm Casing protection rating:

IP30 in accordance with IEC 529

Drop test:

1 m on a 38 mm container of oak on concrete, test in accordance with IEC 1010

Shock resistance:

100 g, in accordance with IEC 68-2-27

Vibration resistance:

Test in accordance with IEC 68-2-6

Frequency range:

5 to 15 Hz: amplitude: 1.5 mm 15 to 25 Hz: amplitude: 1 mm 25 to 55 Hz: amplitude: 0.25 mm

Self-extinguishing capability: Casing and jaws: UL 94 V0

Dimensions:

236.5 x 97 x 44 mm

Weight:

520 g

Colours: Dark grey and red jaws

Output:

via 1.5 m double insulated cable with 4 mm male safety plug

Safety specifications

Electrical safety:

double or reinforced insulation between the primary the secondary and outer casing in accordance with IEC 1010-1-2 (indoor use). 600 V category III, pollution 2 300 V category IV, pollution 2

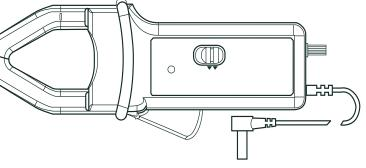
Electromagnetic compatibility (EMC): EN 50081-1: class B

EN 50082-2:

- Electrical discharge IEC 1000-4-2
- Radial field IEC 1000-4-3
- Fast transients IEC 1000-4-4
- Magnetic field at 50/60 Hz IEC 1000-4-8

(1) Conditions of reference: 18 °C at 28 °C, 20 % to 75 % RH, 48 Hz to 65 Hz, external magnetic field < 40 A/m, no DC component, no current-carrying conductor nearby, centred test sample, charge ≥ 1 MΩ and ≤ 100 pF, reset to zero before measurement (only DC) DC to 65 Hz, battery 9 V ±0.1 V</p>

To order	Reference
AC/DC current clamp model PAC20 with battery and user's manual AC/DC current clamp model PAC20 in carrying case with battery and user's manual	P01120071 P01120071D





Current	100 A AC 150 A DC	1000 A AC 1400 A DC	
Output	10 mV/A	1 mV/A	

Description

The PAC21 model accurately measures AC or DC currents using the Hall-effect principle.

This clamp with mV output (direct reading on multimeters, etc.) is equipped with an automatic DC zero system.

Electrical specifications

Calibre	150 A	1400 A	
Current range	0.2 A 100 A (150 A peak) 0.4 A 150 A DC	0.5 A 1000 A (1400 A peak) 0.5 A 1400 A DC	
Output signal	10 mV/A	1 mV/A	
% Accuracy of output signal ⁽¹⁾	0.5 A20 A: 1.5 % ±5 mV 20 A100 A DC: 1.5 % 100 A150 A DC: 2.5 %	0.5 A100 A: 1.5 % ±1 mV 100 A800 A DC: 2.5 % 800 A1000 A DC: 4 % 1000 A1400 A DC: 4 %	
Phase shift (4565 Hz) (1)	10 A20 A: < 3° 20 A100 A: < 2°	10 A200 A: < 2° 200 A1000 A: < 1.5°	
Noise	DC1 kHz: < 8 mV DC5 kHz: < 12 mV 0.1 Hz5 kHz: < 2 mV	DC1 kHz: < 1 mV DC5 kHz: < 1.5 mV 0.1 Hz5 kHz: < 500 µV	
Rise/fall time			

Overload:

3000 A DC and 2000 A AC up to 1 kHz Bandwidth: DC...10 kHz at -3 dB Load impedance:

 \geq 1 M Ω and \leq 100 pF

Insertion impedance: 0.39 m Ω at 50 Hz, 58 m Ω at 1000 Hz

Operating voltage: 600 V rms

Common mode voltage:

600 V rms Influence of adjacent conductor: < 10 mA/A at 50 Hz

Influence of conductor position in jaws: 0.5 % of the reading

Battery: 9 V alkaline (NEDA 1604 A, IEC 6LR61)

Low battery signal: Green LED when the battery voltage > 6.5 V

Battery life: 50 hours Alkaline battery Overload indicator: red LED

Auto switch-off: 10 minutes

Mechanical specifications

Operating temperature: -10 °C to +55 °C

Storage temperature: -40 °C to +80 °C

Relative humidity for operation:

+10 °C to +35 °C: 90 \pm 5 % RH (without condensation) +40 °C to +55 °C: 70 \pm 5 % RH (without condensation)

Influence of temperature:

< 300 ppm/°K or 0.3 %/10 °K < 0.3 A/°K

Influence of humidity: 10 % to 90 % RH at reference temperature: <0.1 %

Operating altitude: 0 to 2,000 m

Zero adjustment: ± 10 A by pushbutton

Max. jaw insertion capacity: 1 cable Ø 42 mm, 2 cables Ø 25.4 mm or 2 busbars 50 x 5 mm

Casing protection rating: IP30 in accordance with IEC 529 Drop test:

1 m on a 38 mm container of oak on concrete, test in accordance with IEC 1010

Shock resistance: 100 g, in accordance with IEC 68-2-27 Vibration resistance:

test in accordance with IEC 68-2-6

Frequency range:

5 to 15 Hz: amplitude: 1.5 mm 15 to 25 Hz: amplitude: 1 mm 25 to 55 Hz: amplitude: 0.25 mm

Self-extinguishing capability: Casing and jaws: UL94 V0

Dimensions: 236.5 x 97 x 44 mm

Weight:

520 g

Colours: Dark grey and red jaws Output: Via 1.5 m double insulated cable with 4 mm male safety plug

Safety specifications

Electrical safety:

double or reinforced insulation between the primary, the secondary and outer casing in accordance with IEC 1010-1-2 (indoor use). 600 V category III, pollution 2 300 V category IV, pollution 2

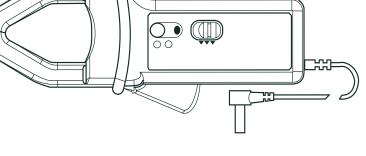
Electromagnetic compatibility (EMC):

EN 50081-1: class B EN 50082-2:

- Electrical discharge IEC 1000-4-2
- Radial field IEC 1000-4-3
- Fast transients IEC 1000-4-4
- Magnetic field at 50/60 Hz IEC 1000-4-8

(1) Conditions of reference: 18 °C at 28 °C, 20 % to 75 % RH, 48 Hz to 65 Hz, external magnetic field < 40 A/m, no DC component, no current-carrying conductor nearby, centred test sample, charge ≥ 1 MΩ and ≤ 100 pF, reset to zero before measurement (only DC) DC to 65 Hz, battery 9 V ±0.1 V</p>

To order	Reference
AC/DC current clamp model PAC21 with battery and user's manual	P01120069
AC/DC current clamp model PAC21 in carrying case with battery and user's manual	P01120069D





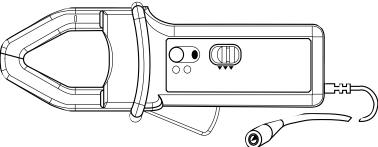
Oscilloscope clamp for AC/DC current

Model PAC22 (insulated current probe)

Current	100 A AC	1000 A AC	
•••••	150 A DC	1400 A DC	
Output	10 mV/A	1 mV/A	

Description

The PAC22 model accurately measures AC or DC currents using the Hall-effect principle. This clamp with mV output on BNC (direct reading on oscilloscopes, etc.) is equipped with an automatic DC zero system.



Electrical specifications

Current calibres:

0.2 A AC...100 A AC (150 A peak) / 0.4 A DC...150 A DC 0.5 A AC...1000 A AC (1400 A peak) / 0.5 A DC...1400 A DC

Output signal:

10 mV AC+DC / A AC+DC (1.5 V for 150 A) 1 mV AC+DC / A AC+DC (1.4 V for 1400 A)

Accuracy and phase shift (1):

■ 150 A calibre

Primary current	0.5 A10 A	10 A20 A	20 A100 A	100 A150 A (only DC)
Accuracy in % of output signal	≤ 1.5 % + 5 mV	≤ 1.5 % + 5 mV	≤ 1.5 %	≤ 1.5 %
Phase shift	Not specified	≤ 3°	≤ 2.2°	_

1400 A calibre

Primary current	0.5 A10 A	10 A100 A	100 A200 A	200 A800 A	800 A1000 A	1000 A1400 A (only DC)
Accuracy in % of output signal	≤ 1.5 % + 1 mV	≤ 1.5 % + 1 mV	≤2.5 %	≤2.5 %	≤4 %	≤4 %
Phase shift	Not specified	≤ 2°	≤ 2°	≤ 1.5°	≤ 1.5°	-

Bandwidth:

DC...10 kHz (-3 dB) (depending on current value)

Rise/fall time from 10 % to 90 %:

24 µs

10 % delay time:

15 µs

Insertion impedance (at 400 Hz / 10 kHz) $< 2.7 \text{ m}\Omega / < 67 \text{ m}\Omega$

Maximum currents:

3000 A DC or 1000 A AC continuous for a frequency \leq 1 kHz (limitation proportional to the inverse of one third of the frequency above that)

DC zero adjustment:

Automatic

■ 60 A calibre:

± 10 A in 25 mA to 40 mA increments

■ 600 A calibre:

± 10 A in 25 mA to 40 mA increments

Typical output noise level (peak-peak) from DC to 100 kHz:

150 A calibre: DC to 1 kHz: \leq 8 mV or 0.8 A DC DC to 5 kHz: ≤12 mV or 1.2 A DC

0.1 Hz to 5 kHz: \leq 2.0 mV rms or 0.2 Arms ■ 1400 A calibre:

DC to 1 kHz: \leq 1 mV or 1 A DC DC to 5 kHz: \leq 1.5 mV or 1.5 A DC 1 Hz to 5 kHz: \leq 500 μ V rms or 0.5 A rms

Output impedance:

100 Ω Battery:

9 V alkaline (NEDA 1604A, IEC 6LR61)

Battery life: 50 hours typical

Typical consumption:

10 mA typical / 14 mA max. Battery level indicator:

Green LED

Overload indicator: Red LED indicates the measured current is too high for the selected range Influence of power supply voltage: ≤ 0.1 % of the reading

Influence of temperature:

Measurement: \leq 300 ppm/K or 0.3 % of output signal per 10 °K DC zero: 40 mA/10 °K

Influence of relative humidity: < 0.5 % of output signal

Influence of adjacent conductor at 23 mm: ≤ 10 mÅ/A at 50 Hz

Influence of external field:

≤ 1.3 A for 400 A/m Influence of Ø 20 mm conductor position in jaws:

DC to 440 Hz: ≤ 0.5 % of the reading DC to 1 kHz: \leq 1 % of the reading DC to 2 kHz: ≤ 3 % of the reading DC to 5 kHz: ≤ 10 % of the reading

Influence of frequency ⁽²⁾:

< 1 % of output signal from 65 Hz to 440 Hz < 3.5 % of output signal from 440 Hz to 2 kHz 3 dB % of output signal from 2 kHz to 10 kHz

Common mode rejection:

> 65 dB A/V at 50 Hz

Remanence:

0 to 100 A DC: 1 A typical 0 to 250 A DC: 1,7 A typical 0 to 500 A DC: 2.5 A typical 0 to 1000 A DC: 3.6 A typical 0 to 1400 A DC: 4.4 A typical

Non-contractual document 906101975 - Ed.3 - 06



Oscilloscope clamp for AC/DC current

Model PAC22 (insulated current probe)

Mechanical specifications

Max. jaw opening: 31 mm

Clamping capacity:

Cables: Ø 39 mm Ø 25.4 mm x 2 Bars: 1 busbar 50 x 12.5 mm 2 busbars 50 x 5 or 31.5 x 10 mm 3 busbars 25 x 8 mm 4 busbars 25 x 5 mm

Output:

Coaxial cable 2 m long, terminated by an insulated BNC connector

Dimensions: 236.5 x 97 x 44 mm

Weight:

520 g with battery

Operating temperature: -10 °C to +55 °C

Storage temperature: -40 °C to +80 °C

Relative humidity for operation:

0 to 85 % RH with a linear decrease above 35 °C

Operating altitude:

0 to 2,000 m Casing protection rating: IP40 (IEC 529) Drop test:

1 m (IEC 68-2-32) Shock resistance:

100 g / 6 ms / half-period (IEC 68-2-27) Protection against impacts:

IK04 0.5 J (EN 50102) Vibration resistance:

5-15 Hz: 1.5 mm peak 15-25 Hz: 1 mm peak 25-55 Hz: 0.25 mm peak (IEC 68-2-6)

Self-extinguishing capability: UL94 V2 Colours:

Dark grey casing with red jaws

Safety specifications

Electrical safety:

Instrument with double insulation or reinforced insulation between the primary, the secondary and the grippable part located under the guard as per IEC 1010-1 & IEC 1010-2-032

- 600 V category III, pollution degree 2
- 300 V category IV, pollution degree 2

Electromagnetic compatibility (EMC): EN 50081-1: class B

EN 50082-2:

- Electrostatic discharge IEC 1000-4-2:
 4 kV in contact, performance criterion B
 8 kV in the air, performance criterion B
- Radiated field IEC 1000-4-3:
 3 V/m level 2: influence < 5 % of
- 3 V/m level 2: influence < 5 % of measurement range
- Fast transients IEC 1000-4-4:
 1 kV performance criterion B
- Magnetic field at the network frequency (IEC 1000-4-8): field of 30 A/m at 50 Hz level 4

performance criterion A

- Conducted disturbances (IEC 1000-4-6): 3 V performance criterion A

Conditions of reference: 23 °C ± 5 °K, 20 % at 75 % RH, power supply voltage 9 V ± 0.1 V DC sinusoidal signal with frequency of DC to 65 Hz, external magnetic field < 40 A/m, no DC components, no external conductor with circulating current, conductor centred for measurement, load impedance > 1 MΩ / < 100 pF.
 Out of reference domain.

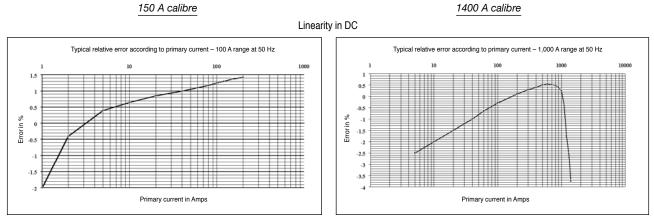
To order	Reference
Current clamp for AC/DC current model PAC22 for oscilloscope with battery and user's manual	P01120073



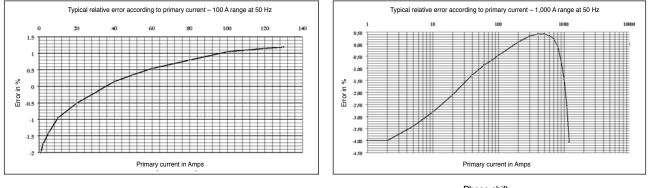
Current clamp for AC/DC current _

Model PAC22 (insulated current probe)

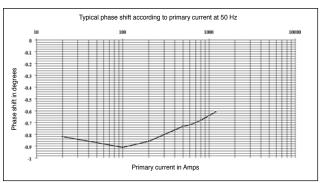
Curves



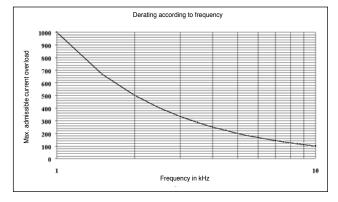
Linearity in AC







Limitation of measurable current according to the frequency





Oscilloscope clamp for AC/DC current .

Model PAC22 (insulated current probe)

Curves

