



# Moving Forward in a World of Change

Protection system performance testing has entered the digital realm. Investments in protection system automation are increasing as Intelligent Electronic Device (IED) functionality continues to expand and the benefits of IEC 61850 materialize around the globe.

Using a variety of test systems and software to accommodate the multifaceted work of testing relays and IEDs invites errors, complicates troubleshooting, and produces data and results that are difficult to track.

Maintaining installed protection systems while advancing with newer technologies does not have to be complicated or disruptive to your workforce. Moving forward capably with clarity and consistency is possible. The key is equipping your team from a platform of modular protection test instruments that scale to your requirements, integrate seamlessly into your practices and remain compatible with your operations and infrastructures as they evolve.



# A Complete and Integrated Protection Testing Platform

Doble F8000-series Power System Simulators have numerous configurations that provide a range of possible solutions to your specific test requirements. The F8000 platform lets you choose the capabilities and functionality that make sense for the protection applications you test.

Each F8000 instrument configuration can perform analog and digital tests and will work seamlessly with existing Protection Suite™ and Doble RTS™ test procedures. Features include:

- Chassis and module configurations for a range of test applications.
- Innovative analog ports with color-programmable LED light rings that give visual recognition of sources and logic.
- Embedded time protocol and network synchronization functions.
- Easy pairing and networking with other F8000 instruments.
- Power and logic I/O modularity combined with options for testing IEC 61850 standard-based protection schemes.
- Rugged protective bumpers for field use or mounting brackets for installing in 19" racks.

With a modular platform and state-of-the-art digital componentry, F8000-series Power System Simulators provide modern performance in versatile designs that scale to the meet the demands of any conventional or digital test scenario.



# F8000 Modules: Configurations to Fit Your Needs

The F8000 hardware platform offers modules for voltage, current and logic I/O that are combined into standard instrument configurations that cover a range of protection testing requirements.

A unique feature of F8000 modules is programmable analog ports with innovative LED light rings. The engineer or test technician can assign color combinations to the LED light rings in Protection Suite and RTS software for visual recognition of sources and logic applied to F8000-series Power System Simulators.

#### HIGH VA CURRENT MODULE

The HVA Current Module provides two 25 A sources at 150 VA each. When both sources are connected in parallel, 50 A at 300 VA continuous power is produced. Transient mode extends power and range up to 90 A at 300 VA for 30 seconds. DC output is 50 A. The LED light rings indicate the placements of test lead connections for current sources and will alert if source issues are detected.



#### HIGH VA VOLTAGE MODULE

The HVA Voltage Module provides two 150 V sources at 150 VA or one 300 V source at 300 VA with both channels connected in parallel. The available Convertible Mode option converts outputs of the HVA Voltage Module into high-VA/low-range current sources. The LED light rings indicate the placements of test lead connections for voltage sources and will alert if source issues are detected.



#### LOW-DENSITY LOGIC I/O MODULE

The Low-Density Logic I/O Module provides four pairs of programmable input/output ports with LED light rings that indicate port assignments and changes in monitored voltage, current and contact states. An optional DC Meter upgrade is available for testing transducers and Class 2 meters.







### **Command Module**

The Command Module is embedded with each F8000-series chassis and controls all instrument operations from Protection Suite and RTS software. Communication and synchronization functions are hosted, and instrument status information is displayed. Connections to other F8000-series instruments are supported and IEC 61850 standard-based protection scheme testing options are available.

**COMMUNICATIONS** 3 x Ethernet ports (10/100/1000 Mbps each)

1 x 40 W Power over Ethernet (PoE) port 2 x SFP (copper & fiber) ports (1 Gbps each)

2 x USB 3.0 ports (types A & C)

**TIMING** Phase voltage line synchronization

Simple Network Time Protocol (SNTP)

TIME SYNCHRONIZATION IRIG-B modulated & unmodulated

IEEE 1588 / IEC 61850-9-3 Precision Time Protocol (PTP)

GPS at 1 PPS

IEC 61850 Sampled Values - IEC 61869-9 & IEC 61850-9-2LE (publishing)

GOOSE (publishing & subscribing)

#### **BATTERY SIMULATOR**

Each F8000-series chassis includes a battery simulator with a power range of 6 to 300 V at 90 W.



# **Choose Your Test Instrument: Doble F8000-series Power System Simulators**

With dimensions and different combinations of modules to fit your needs, pick the F8000 chassis and module configuration that is right for you.

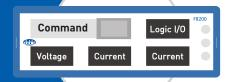


#### F8200 FOUR-MODULE TEST SET

The F8200 model Power System Simulator is available in four standard configurations and includes a Command Module and a Battery Simulator. This compact instrument is perfect for testing single-phase conventional schemes, digital protection systems and more!

#### F8200 Configuration 1


- 1 x LD Logic I/O
- 1 x HVA Voltage
- 2 x HVA Current



- Modern replacement of F2253
- Use for single-phase electromechanical or microprocessor relay testing

#### F8200 Configuration 2

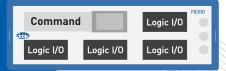
- 1 x LD Logic I/O
- 2 x HVA Voltage
- 1 x HVA Current



• Allows testing of 3-phase directional voltage

F8200 Configuration 3

4 x LD Logic I/0

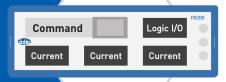


- For testing digital substations
- Hybrid digital-analog scheme testing

F8200 Configuration 4

1 x LD Logic I/O

3 x HVA Current



- For single or multi-phase testing
- Parallel amplifiers to inject single high-current for single-phase tests






#### F8300 SEVEN-MODULE TEST SET

The F8300 model Power System Simulator is available in five standard configurations and includes a Command Module and a Battery Simulator. This do-it-all, expanded instrument is ideal for three-phase and digital protection testing applications.

#### F8300 Configuration 1

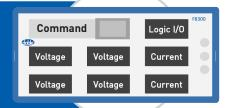
- 1 x LD Logic I/O
- 3 x HVA Voltage
- 3 x HVA Current



- Provides 3 phases of 300 V L-N & 6 currents
- Ideal for differential testing

#### F8300 Configuration 2


- 1 x LD Logic I/O
- 4 x HVA Voltage
- 2 x HVA Current



- Provides 4 phases of 150 V L-N
- Ideal for testing at generation stations

#### F8300 Configuration 3

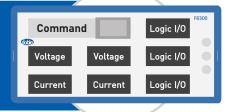
- 2 x LD Logic I/O
- 2 x HVA Voltage
- 3 x HVA Current



- Provides 4 phases of 150 V L-N
- Ideal for transmission testing
- 8 programmable logic I/O
- 6 currents for transformer differential
- Offers robust scheme testing

#### F8300 Configuration 4

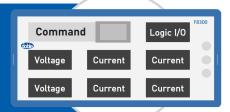
- 3 x LD Logic I/O
- 2 x HVA Voltage
- 2 x HVA Current



- Provides 12 logic I/O
- 4 voltages at 150 V
- 4 currents
- Ph-Ph transformer protection testing

#### F8300 Configuration 5

- 1 x LD Logic I/O
- 2 x HVA Voltage
- 4 x HVA Current



- 4 phases at 150 V for testing transmission protection
- Transformer differential testing



### **Enhanced Automation to Extend Your F8000 Investments**

The F8000-series of instruments is fully-compatible with current and future versions of Doble protection testing software solutions. Technicians can use their existing test plans without any additional training and take advantage of the latest enhancements in Protection Suite and Doble RTS software. The combination of the F8000 platform and Doble protection testing software enables power and utility companies to seamlessly integrate and efficiently manage all digital and analog protection testing.

#### PROTECTION SUITE

- Includes an expansive collection of industry-proven test macros plus straightforward methods for assembling and editing test plans.
- Supports relay testers of all skill and experience levels with intuitive test creation, increased automation and highly-adaptive test techniques.
- Supports all F-series instrument configurations for any test situation—from relay calibrations to commissioning modern communication-assisted trip schemes to testing IEDs over networks based on IEC 61850 standards.

#### **DOBLE RTS**

- Robust database features standardize elements of relay testing programs and powerful automation tools increase efficiency and reduce complexity.
- Comes with an extensive relay test plan database offering more than 600 pre-written test routines; enables quick test plan modifications and sharing.
- Captures and stores important maintenance information for CTs/VTs, DC control circuitry, communication systems and more, along with consolidated reporting of history and results.

#### 61850 TesT

- Processes multiple SCL files (ICD, IID, CID, SED, and SCD) for analyzing IEC 61850 substation configurations.
- Creates fault conditions to verify IED logic for proper control scheme coordination.
- Helps with planning testing scenarios in a laboratory or offline environment and uses saved configuration files for efficiency in the field.

#### DOBLE POWERBASE™

- Highly configurable central test and asset database system for protection data and records management with robust work tracking and extensive reporting features.
- Interfaces to Doble RTS and Protection Suite plus numerous third-party software products.
- Tracks any power system component and simplifies compliance audit readiness.

Visit <u>www.doble.com/F8000</u> to select an F8000-series instrument configured for your specific protection testing requirements.

EXPERIENCE, KNOWLEDGE, INSIGHT YOU CAN COUNT ON.

F8000 Patents Pending

CONTACT DOBLE TODAY.

Doble Engineering Company

Worldwide Headquarters | 123 Felton Street, Marlborough, MA 01752 USA | +1 617 926 4900



# F8000 COMMAND MODULE

Central Communication and Control of F8000 Instruments

**The Command Module** is embedded with each F8000-series chassis and controls all instrument operations from Protection Suite and RTS software. Communication and synchronization functions are hosted, and instrument status is displayed. Connections to other F8000-series instruments are supported and IEC 61850 standard-based protection scheme testing options are available.





#### Communications

- 3 x Ethernet ports (10/100/1000 Mbps each)
- 1 x 40 W Power over Ethernet (PoE) port
- 2 x SFP (copper & fiber) ports (1 Gbps each)
- 2 x USB 3.0 ports (types A & C)

#### Timing

- Phase voltage line synchronization
- Simple Network Time Protocol (SNTP)

#### Time synchronization

- IRIG-B modulated & unmodulated
- IEEE 1588 / IEC 61850-9-3 Precision Time Protocol (PTP)
- GPS at 1 PPS

#### IEC 61850

- Sampled Values IEC 61869-9 & IEC 61850-9-2LE (publishing)
- GOOSE / R-GOOSE (publishing & subscribing)

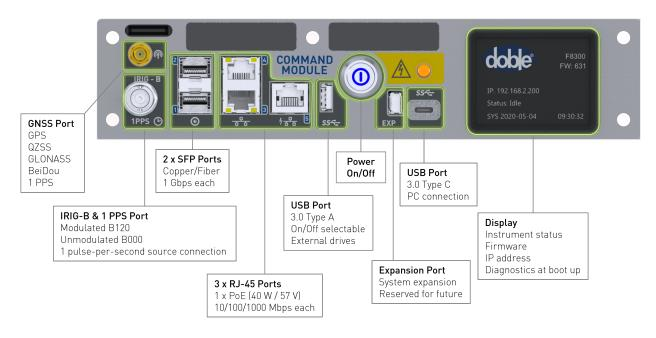
#### Options Available:

- F8860 GOOSE
- F8870 Sampled Values
- F8053 PTP
- F8895 Satellite Receiver Antenna





F8000 Command Module Technical Data		
Communications	Ethernet	3 ports 1 x PoE (Port 5) at 40 W (57 V) 10/100/1000 Mbps each
	USB	1 x 3.0 Type A (on/off selectable) 1 x 3.0 Type C
	SFP	2 ports Copper/fiber selectable 1 Gbps each
IEC 61850	Performance	Type 1A Class P2/3 (IEC 61850-5)
	VLAN Support	Selectable priority and VLAN-ID
	Publishing - Sampled Values	IEC 61869-9, IEC 61850-9-2LE 4 Streams
	Publishing - GOOSE	1024 virtual outputs mapped to GOOSE / R-GOOSE
	Subscribing - GOOSE	1024 virtual inputs mapped to GOOSE / R-GOOSE
Time Synchronization	Global Navigation Satellite Systems	GPS, QZSS, GLONASS, BeiDou, 1 PPS
	PTP	1588 v.2 Power Profile and Power Utility Profile
	IRIG-B	Modulated B120 Unmodulated B000
	SNTP	IP v.4 and IP v.6 Networks
General	Display	Diagnostics at boot up
	Ground Connection	4 mm lighted green/yellow Banana socket on side
	Weight	2.25 lbs. (1.02 kg)





#### **Doble Engineering Company**

Worldwide Headquarters
123 Felton Street, Marlborough, MA 01752 USA
tel +1 617 926 4900 | fax +1 617 926 0528
www.doble.com

Specifications are subject to change without notice.

Doble is an ISO 9001 & ISO/IEC 17025 & 17034 Certified Company.

Doble is an ESCO Technologies Company.

PUBLISHED: AUGUST, 2021

# F8000 HIGH VA CURRENT MODULE

Two analog sources with intelligent LED light rings

F8000 modules take the guess work out of test connections and troubleshooting. A unique feature of F8000 modules is the programmable analog ports with innovative LED light rings. The engineer or test technician can assign color combinations to the LED light rings in Protection Suite and RTS software for visual recognition of sources and logic applied to F8000-series Power System Simulators.







**The HVA Current Module** provides two 25 A sources at 150 VA each. When both sources are connected in parallel, 50 A at 300 VA continuous power is produced. Transient mode extends power and range up to 90 A at 300 VA for 30 seconds. DC output is 50 A.

Use Protection Suite and RTS software to set source configurations in the HVA Current Module and to assign colors to the LEDs. The LED light rings indicate the placements of test lead connections for current sources and will alert if source issues are detected.

For safety and to prevent hardware damage, the HVA Current Module automatically stops operating and the LEDs turn red when sensing open circuit conditions.





	F8000 HVA Current Module Techn	ical Data	
Power	Outputs	2	
	Range	5 A, 10 A, 25 A	
	Accuracy (50 Hz / 60 Hz @ 20 °C to 30 °C) Guaranteed	±0.09 % of reading + 0.04 % of range	
	Resolution	1 mA	
	Source Configurations 1-phase AC 1-phase Transient AC 2-phase AC 2-phase Transient AC 1-phase DC 2-phase DC	1 x 50 A at 300 VA 1 x 90 A at 300 VA 2 x 25 A at 150 VA 2 x 45 A at 150 VA 50 A at 300 W 25 A at 150 W	
	Power Output (VA	Power Output (VA) vs Current Output (A)	
	HO ₹ 100 1 100 1 1 1 1 1 1 1 1 1 1 1 1 1 1	200 2 sources in parallel/per module 100 100 11 PH/per source	
Fraguency	Bandwidth	DC - 3 kHz	
Frequency		DC - 3 KHZ	
	Range Sine Signals Harmonic, Inter-harmonic, Transient	1 kHz (DC) 3 kHz (DC), derates 50 % at 10 kHz bandwidth	
	Accuracy (50 Hz / 60 Hz) @ 20 °C to 30 °C @ -20 °C to 50 °C	1.5 ppm 10 ppm	
	Resolution	1 mHz	
Phase	Range	-360° to +360°	
	Accuracy (50 Hz / 60 Hz) Guaranteed	< 0.02°	
	Resolution	0.01°	
General	THD + N (50 Hz / 60 Hz)	0.1 %	
	Connection	4 mm Banana, lighted (LED)	
	Dimensions	W: 41/16 inches (11.6 cm) H: 23/16 inches (5.6 cm) D: 77/8 inches (20 cm)	
	Weight	1.9 lbs. (0.86 kg)	



# **F8000 HIGH VA VOLTAGE MODULE**

Two analog sources with intelligent LED light rings

F8000 modules take the guess work out of test connections and troubleshooting. A unique feature of F8000 modules is the programmable analog ports with innovative LED light rings. The engineer or test technician can assign color combinations to the LED light rings in Protection Suite and RTS software for visual recognition of sources and logic applied to F8000-series Power System Simulators.







**The HVA Voltage Module** provides two 150 V sources at 150 VA or one 300 V source at 300 VA with both channels connected in parallel. The **F8810 Convertible Mode** option converts outputs of the HVA Voltage Module into high-VA/low-range current sources.

Use Protection Suite and RTS software to set source configurations in the HVA Voltage Module and to assign colors to the LEDs. The LED light rings indicate the placements of test lead connections for voltage sources and will alert if source issues are detected.

For safety and to prevent hardware damage, the HVA Voltage Module automatically stops operating and the LEDs turn red when sensing short circuit conditions.





Range	ı	F8000 HVA Voltage Module Techr	nical Data
Accuracy (50 Hz / 60 Hz (8 78 °C to 30 °C)	Power	Outputs	2
Guaranteed   20.08 % of reading + 0.04 % of range		Range	0 V, 37.5 V, 75 V, 150 V, 300 V
Source Configurations   1-phase AC (L-N)			±0.08 % of reading + 0.04 % of range
1-phase AC (L-N)		Resolution	0.01 V
1 x 150 V at 300 VA		Source Configurations	
Power Output (VA) vs Voltage Output (V)   PPHAC (L-N)		1-phase AC (L-N)	1 x 150 V at 300 VA 1 x 75 V at 300 VA
1 x 150 V at 300 W		2-phase AC (L-N)	2 x 75 V at 150 VA
Power Output (VA) vs Voltage Output (V)   Power Output (VA) vs Voltage Output (V)   Power Output (VA) vs Voltage Output (V)   PHAC (L-NI) / per module   P		1-phase DC (L-N)	1 x 150 V at 300 W 1 x 75 V at 300 W
PHAC   L-N  / per module   1 PHAC   L-N  /		2-phase DC (L-N)	2 x 75 V at 150 W
PHAC			/A) vs Voltage Output (V)
Range   Sine Signals   1 kHz (DC)   3 kHz (DC), derates 50 % at 10 kHz bandwidth     Accuracy (50 Hz / 60 Hz)		100 T PH AC (L-N) / pe	150 300
Sine Signals   Harmonic, Inter-harmonic, Transient   1 kHz (DC)   3 kHz (DC), derates 50 % at 10 kHz bandwidth	Frequency	Bandwidth	3 kHz
Connections		Sine Signals	
Range		@ 20 °C to 30 °C	
Accuracy (50 Hz / 60 Hz) Guaranteed < 0.02°  Resolution 0.01°  THD + N (50 Hz / 60 Hz) 0.10 %  Connections 4 mm Banana, lighted (LED) outputs  Dimensions W: 4% inches (11.6 cm) H: 2% inches (5.6 cm) D: 7% inches (20 cm)		Resolution	1 mHz
Guaranteed   < 0.02°	Phase	Range	-360° to +360°
General  THD + N (50 Hz / 60 Hz)  Connections  4 mm Banana, lighted (LED) outputs  Dimensions  W: 4% inches (11.6 cm)  H: 2% inches (5.6 cm)  D: 7% inches (20 cm)			< 0.02°
Connections  4 mm Banana, lighted (LED) outputs  W: 4% inches (11.6 cm) H: 2% inches (5.6 cm) D: 7% inches (20 cm)		Resolution	0.01°
Dimensions  W: 4% inches (11.6 cm)  H: 2% inches (5.6 cm)  D: 7% inches (20 cm)	General	THD + N (50 Hz / 60 Hz)	0.10 %
H: 2¾6 inches (5.6 cm) D: 7% inches (20 cm)		Connections	4 mm Banana, lighted (LED) outputs
Weight 2.1 lbs. (0.95 kg)		Dimensions	H: 23/16 inches (5.6 cm)
		Weight	2.1 lbs. (0.95 kg)



# F8000 LOW-DENSITY LOGIC I/O MODULE

Four programmable pairs with intelligent LED light rings

F8000 modules take the guess work out of test connections and troubleshooting. A unique feature of F8000 modules is the programmable analog ports with innovative LED light rings. The engineer or test technician can assign color combinations to the LED light rings in Protection Suite and RTS software for visual recognition of sources and logic applied to F8000-series Power System Simulators.







The Low-Density Logic I/O Module provides four pairs of programmable input/output ports with LED light rings that indicate port assignments and changes in monitored voltage, current and contact states.

Use Protection Suite and RTS software to set monitoring parameters in the Low-Density Logic I/O Module and to assign colors to the LEDs.

The optional **F8800 DC Metering and Transducer** upgrade enables testing of transducers and Class 2 meters.





		F8000 Logic I/O Module To	echnical Data
Common Input/Output		# Outputs	4 Max. Combintation Input/Output
		Range	0 to 300 VAC / 424 VDC
		Maximum Voltage Input	±500 V Peak
		Input Impedance	720 kΩ
		Response Time	< 100 µs
		Max Make/Break Current	8 A
		Threshold Level	0 - ±300 VAC / 0 - ±424 VDC (Programmable)
DC Metering (requ	ires F8800)	Range	0 - ±10 VDC / 0 - ±20 mADC
		Accuracy - Voltage	< 0.05 % of reading guaranteed
		Accuracy - Current	< 0.05 % of reading guaranteed
	Counters	# Inputs	2
	Max Counting Frequency	100 kHz	
		Threshold Voltage	1 V
		Voltage Hesteresis	1 V
	Max Input Voltage	±40 V	
		Isolation	SELV
	Frequency	33 kHz	
	Pulse Width	> 60 µs	
Connection		4 mm Banana, lighted (LED)	
Dimensions			W: 4% inches (11.6 cm) H: 2% inches (5.6 cm) D: 7% inches (20 cm)
Weight			1.25 lbs. (0.57 kg)



Logic I/O Module Accessory Bag



Logic I/O Module Accessories



Worldwide Headquarters
123 Felton Street, Marlborough, MA 01752 USA
tel +1 617 926 4900 | fax +1 617 926 0528
www.doble.com

Specifications are subject to change without notice.

Doble is an ISO 9001 & ISO/IEC 17025 & 17034 Certified Company.

Doble is an ESCO Technologies Company.

PUBLISHED: AUGUST, 2021

# F8200 CHASSIS

Four-module F8000 test set frame







An F8200 model Power System Simulator is a four-module F8000-series protection test instrument available in four standard configurations of HVA Current, HVA Voltage, and Low-Density Logic I/O modules.

The embedded Command Module has state-of-the-art digital componentry that works with your existing Protection Suite and RTS test procedures for powerful simulations that include the necessary communication functions for testing modern protection schemes including architectures based on the IEC 61850 standard.

The F8200 comes with a 90 W battery simulator and can be ordered with a wrap-around protective bumper and carrying accessories, or with brackets and hardware for rack-mounting the instrument in 19" racks.

The versatility of F8000-series Power System Simulators like the F8200 let you easily scale your test capabilities to the requirements presented by your protection systems. Simply connect an F8200 to other F8000-series instruments to expand your use case possibilities.





	F8200 Chassis Technical	l Data
Power Supply	Power Supply Range	100 VAC to 240 VAC (-10/+25 V)
	Power Supply Frequency	50/60 Hz ±3 Hz
	Maximum System Power Available	120 VAC / 1800 W 240 VAC / 3200 W
	Maximum Amplifier Power Available	120 VAC / 1600 W 240 VAC / 1600 W
Battery Simulator	Range	6 VDC to 300 VDC
	Power Output	90 W
	Resolution	1 V
	Output Current	1.5 A
	Max Voltage Ripple	0.2 % of range
	Accuracy	< ±5 %
Certifications	Environmental	IEC 60068-2-1 (cold storage & operating) IEC 60068-2-2 (dry heat storage & operating) IEC 60068-2-30 (damp heat storage & operating)
	Mechanical	IEC 60068-2-6 (vibration resilience) IEC 60068-2-27 (mechanical shock resilience) IEC 60068-2-64 (rotational drop resilience)
	Safety	IEC/EN 61010-1 & UL 61010-1 IEC/EN 60825-1:2014
	EMC	FCC 47 CFR Part 15, Class A (USA) ICES-001 Issue 3 ISM (Canada) EN55011:2016 AS/NZS CISPR11:2019 EN61326:2013 EN61000-6-2 EN61000-4-2/3/4/5/6/11
	Other	RoHS
Environmental	Operating Temperature	32° to 131° F (0° to 55° C)
	Storage Temperature	-58° to 185° F (-50° to 85° C)
	Humidity Range	Up to 95 % relative humidity, non-condensing
Chassis	Size	W: 17.25" (43.8 cm) H: 5.25" (13.3 cm) D: 13" (33 cm)
	Frame Weight	13 lbs. (5.9 kg)



# F8200-1 POWER SYSTEM SIMULATOR

Standard configuration of logic, voltage and current modules

F8000-series Power System Simulators are modular instruments configured from a versatile hardware platform that enables numerous chassis and module combinations. The compact F8200 model is a four-module instrument that is available in four standard configurations. Each unique configuration provides particular capabilities for a variety of conventional and digital protection testing applications.

**Configuration 1** of the F8200 Power System Simulator includes a Command Module, a 6 - 300 VDC 90 W battery simulator, a Low-Density Logic I/O module, a High VA Voltage module, and two High VA Current modules. This F8200 configuration is designed for testing electromechanical relay schemes and single or multi-phase simulations on microprocessor-based relays.

#### **Command Module**

Displays instrument status information and provides central control from Protection Suite and Doble RTS software. IEC 61850-compliant communication and synchronization functions are hosted and connections to other F8000-series instruments are supported.

#### 1 x Low-Density Logic I/O Module

Provides four pairs of programmable input/output ports with LED light rings that indicate port assignments and changes in monitored voltage, current and contact states. The optional F8800 DC Metering and Transducer upgrade enables testing of transducers and Class 2 meters.



#### 1 x HVA Voltage Module

Provides two 150 V sources at 150 VA or one 300 V source at 300 VA with both channels connected in parallel. The **F8810 Convertible Mode** option converts outputs of the HVA Voltage Module into high-VA/low-range current sources.

#### 2 x HVA Current Modules



Drive this F8200 with your existing Protection Suite and RTS test procedures. The state-of-the-art digital componentry enables powerful simulations that include the necessary communication functions for testing modern protection schemes including architectures based on the IEC 61850 standard.

This F8200 can be ordered with a wrap-around protective bumper and carrying accessories, or with brackets and hardware for rack-mounting the instrument in 19" racks.

The versatility of F8000-series Power System Simulators like this F8200 model let you easily scale your test capabilities to the requirements presented by your protection systems. Simply connect this F8200 to other F8000-series instruments to expand your use case possibilities.





# F8200-2 POWER SYSTEM SIMULATOR

Standard configuration of logic, voltage and current modules

F8000-series Power System Simulators are modular instruments configured from a versatile hardware platform that enables numerous chassis and module combinations. The compact F8200 model is a four-module instrument that is available in four standard configurations. Each unique configuration provides particular capabilities for a variety of conventional and digital protection testing applications.

**Configuration 2** of the F8200 Power System Simulator includes a Command Module, a 6 - 300 VDC 90 W battery simulator, a Low-Density Logic I/O module, two High VA Voltage modules, and one High VA Current module. This F8200 configuration is designed for testing single-phase applications and to enable simulations requiring three-phase directional voltage.

#### Command Module

Displays instrument status information and provides central control from Protection Suite and Doble RTS software. IEC 61850-compliant communication and synchronization functions are hosted and connections to other F8000-series instruments are supported.

#### 1 x Low-Density Logic I/O Module

Provides four pairs of programmable input/output ports with LED light rings that indicate port assignments and changes in monitored voltage, current and contact states. The optional F8800 DC Metering and Transducer upgrade enables testing of transducers and Class 2 meters.



#### 2 x HVA Voltage Modules

Each provides two 150 V sources at 150 VA or one 300 V source at 300 VA with both channels connected in parallel. The **F8810 Convertible Mode** option converts outputs of the HVA Voltage Modules into high-VA/low-range current sources.

#### 1 x HVA Current Module


Provides two 25 A sources at 150 VA per source. When both sources are connected in parallel,  $50\,\mathrm{A}$  at  $300\,\mathrm{VA}$  continuous power is produced. Transient mode extends power and range up to  $90\,\mathrm{A}$  at  $300\,\mathrm{VA}$  for  $30\,\mathrm{seconds}$ . DC output is  $50\,\mathrm{A}$ .



Drive this F8200 with your existing Protection Suite and RTS test procedures. The state-of-the-art digital componentry enables powerful simulations that include the necessary communication functions for testing modern protection schemes including architectures based on the IEC 61850 standard.

This F8200 can be ordered with a wrap-around protective bumper and carrying accessories, or with brackets and hardware for rack-mounting the instrument in 19" racks.

The versatility of F8000-series Power System Simulators like this F8200 model let you easily scale your test capabilities to the requirements presented by your protection systems. Simply connect this F8200 to other F8000-series instruments to expand your use case possibilities.





# F8200-3 POWER SYSTEM SIMULATOR

Standard configuration of logic, voltage and current modules

F8000-series Power System Simulators are modular instruments configured from a versatile hardware platform that enables numerous chassis and module combinations. The compact F8200 model is a four-module instrument that is available in four standard configurations. Each unique configuration provides particular capabilities for a variety of conventional and digital protection testing applications.

**Configuration 3** of the F8200 Power System Simulator includes a Command Module, a 6 - 300 VDC 90 W battery simulator, and four Low-Density Logic I/O modules. This F8200 configuration is designed for testing digital substations and provides analog inputs and outputs that enable simulations on hybrid digital-analog schemes.

#### Command Module

Displays instrument status information and provides central control from Protection Suite and Doble RTS software. IEC 61850-compliant communication and synchronization functions are hosted and connections to other F8000-series instruments are supported.

#### 4 x Low-Density Logic I/O Modules

Each provides four pairs of programmable input/output ports with LED light rings that indicate port assignments and changes in monitored voltage, current and contact states. The optional F8800 DC Metering and Transducer upgrade enables testing of transducers and Class 2 meters.





Drive this F8200 with your existing Protection Suite and RTS test procedures. The state-of-the-art digital componentry enables powerful simulations that include the necessary communication functions for testing modern protection schemes including architectures based on the IEC 61850 standard.

This F8200 can be ordered with a wrap-around protective bumper and carrying accessories, or with brackets and hardware for rack-mounting the instrument in 19" racks.

The versatility of F8000-series Power System Simulators like this F8200 model let you easily scale your test capabilities to the requirements presented by your protection systems. Simply connect this F8200 to other F8000-series instruments to expand your use case possibilities.









# F8200-4 POWER SYSTEM SIMULATOR

Standard configuration of logic, voltage and current modules

F8000-series Power System Simulators are modular instruments configured from a versatile hardware platform that enables numerous chassis and module combinations. The compact F8200 model is a four-module instrument that is available in four standard configurations. Each unique configuration provides particular capabilities for a variety of conventional and digital protection testing applications.

**Configuration 4** of the F8200 Power System Simulator includes a Command Module, a 6 - 300 VDC 90 W battery simulator, a Low-Density Logic I/O module, and three High VA Current modules. This F8200 configuration is designed for applications that require single-phase high current simulations.

#### Command Module

Displays instrument status information and provides central control from Protection Suite and Doble RTS software. IEC 61850-compliant communication and synchronization functions are hosted and connections to other F8000-series instruments are supported.

#### 1 x Low-Density Logic I/O Module

Provides four pairs of programmable input/output ports with LED light rings that indicate port assignments and changes in monitored voltage, current and contact states. The optional F8800 DC Metering and Transducer upgrade enables testing of transducers and Class 2 meters.



#### 3 x HVA Current Modules



Drive this F8200 with your existing Protection Suite and RTS test procedures. The state-of-the-art digital componentry enables powerful simulations that include the necessary communication functions for testing modern protection schemes including architectures based on the IEC 61850 standard.

This F8200 can be ordered with a wrap-around protective bumper and carrying accessories, or with brackets and hardware for rack-mounting the instrument in 19" racks.

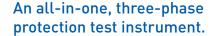
The versatility of F8000-series Power System Simulators like this F8200 model let you easily scale your test capabilities to the requirements presented by your protection systems. Simply connect this F8200 to other F8000-series instruments to expand your use case possibilities.





# F8300 CHASSIS

Seven-module F8000 test set frame







An F8300 model Power System Simulator is a seven-module F8000-series protection test instrument available in five standard configurations of HVA Current, HVA Voltage, and Low-Density Logic I/O modules.

The embedded Command Module has state-of-the-art digital componentry that works with your existing Protection Suite and RTS test procedures for powerful simulations that include the necessary communication functions for testing modern protection schemes including architectures based on the IEC 61850 standard.

The F8300 comes with a 90 W battery simulator and can be ordered with a wrap-around protective bumper and carrying accessories, or with brackets and hardware for rack-mounting the instrument in 19" racks.

The versatility of F8000-series Power System Simulators like the F8300 let you easily scale your test capabilities to the requirements presented by your protection systems. Simply connect an F8300 to other F8000-series instruments to expand your use case possibilities.





	F8300 Chassis Technica	l Data
Power Supply	Power Supply Range	100 VAC to 240 VAC (-10/+25 V)
	Power Supply Frequency	50/60 Hz ±3 Hz
	Maximum System Power Available	120 VAC / 1800 W 240 VAC / 3200 W
	Maximum Amplifier Power Available	120 VAC / 1800 W limited by system power 240 VAC / 3200 W
Battery Simulator	Range	6 VDC to 300 VDC
	Power Output	90 W
	Resolution	1 V
	Output Current	1.5 A
	Max Voltage Ripple	0.2 % of range
	Accuracy	< ±5 %
Certifications	Environmental	IEC 60068-2-1 (cold storage & operating) IEC 60068-2-2 (dry heat storage & operating) IEC 60068-2-30 (damp heat storage & operating)
	Mechanical	IEC 60068-2-6 (vibration resilience) IEC 60068-2-27 (mechanical shock resilience) IEC 60068-2-64 (rotational drop resilience)
	Safety	IEC/EN 61010-1 & UL 61010-1 IEC/EN 60825-1:2014
	EMC	FCC 47 CFR Part 15, Class A (USA) ICES-001 Issue 3 ISM (Canada) EN55011:2016 AS/NZS CISPR11:2019 EN61326:2013 EN61000-6-2 EN61000-4-2/3/4/5/6/11
	Other	RoHS
Environmental	Operating Temperature	32° to 131° F (0° to 55° C)
	Storage Temperature	-58° to 185° F (-50° to 85° C)
	Humidity Range	Up to 95 % relative humidity, non-condensing
Chassis	Size	W: 17.25" (43.8 cm) H: 7.75" (19.7 cm) D: 13" (33 cm)
	Frame Weight	22 lbs. (10 kg)



# F8300-1 POWER SYSTEM SIMULATOR

Standard configuration of logic, voltage and current modules

F8000-series Power System Simulators are modular instruments configured from a versatile hardware platform that enables numerous chassis and module combinations. The expanded F8300 model is a seven-module instrument that is available in five standard configurations. Each unique configuration provides particular capabilities for a variety of conventional and digital protection testing applications.

**Configuration 1** of the F8300 Power System Simulator includes a Command Module, a 6 - 300 VDC 90 W battery simulator, a Low-Density Logic I/O module, three High VA Voltage modules, and three High VA Current modules. This F8300 configuration is designed for three-phase simulations making it ideal for differential testing.

#### Command Module

Displays instrument status information and provides central control from Protection Suite and Doble RTS software. IEC 61850-compliant communication and synchronization functions are hosted and connections to other F8000-series instruments are supported.

#### 1 x Low-Density Logic I/O Module

Provides four pairs of programmable input/output ports with LED light rings that indicate port assignments and changes in monitored voltage, current and contact states. The optional F8800 DC Metering and Transducer upgrade enables testing of transducers and Class 2 meters.

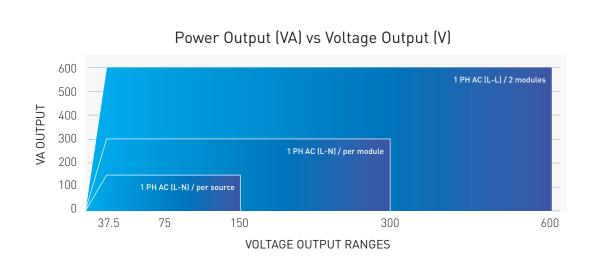


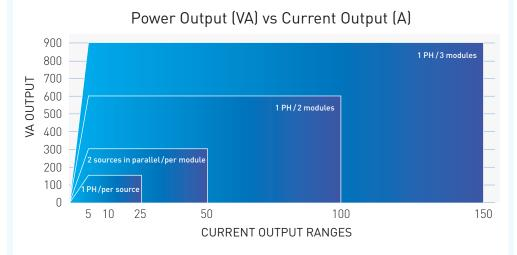
#### 3 x HVA Voltage Modules

Each provides two 150 V sources at 150 VA or one 300 V source at 300 VA with both channels connected in parallel. The **F8810 Convertible Mode** option converts outputs of the HVA Voltage Module into high-VA/low-range current sources.

#### 3 x HVA Current Modules







Drive this F8300 with your existing Protection Suite and RTS test procedures. The state-of-the-art digital componentry enables powerful simulations that include the necessary communication functions for testing modern protection schemes including architectures based on the IEC 61850 standard.

This F8300 can be ordered with a wrap-around protective bumper and carrying accessories, or with brackets and hardware for rack-mounting the instrument in 19" racks.

The versatility of F8000-series Power System Simulators like this F8300 model let you easily scale your test capabilities to the requirements presented by your protection systems. Simply connect this F8300 to other F8000-series instruments to expand your use case possibilities.









Voltage Module Accessories

Current Module Accessories



# F8300-2 POWER SYSTEM SIMULATOR

Standard configuration of logic, voltage and current modules

F8000-series Power System Simulators are modular instruments configured from a versatile hardware platform that enables numerous chassis and module combinations. The expanded F8300 model is a seven-module instrument that is available in five standard configurations. Each unique configuration provides particular capabilities for a variety of conventional and digital protection testing applications.

**Configuration 2** of the F8300 Power System Simulator includes a Command Module, a 6 - 300 VDC 90 W battery simulator, a Low-Density Logic I/O module, four High VA Voltage modules, and two High VA Current modules. This F8300 configuration has the voltage sources necessary for simulations required by generator protection schemes.

#### Command Module

Displays instrument status information and provides central control from Protection Suite and Doble RTS software. IEC 61850-compliant communication and synchronization functions are hosted and connections to other F8000-series instruments are supported.

#### 1 x Low-Density Logic I/O Module

Provides four pairs of programmable input/output ports with LED light rings that indicate port assignments and changes in monitored voltage, current and contact states. The optional F8800 DC Metering and Transducer upgrade enables testing of transducers and Class 2 meters.



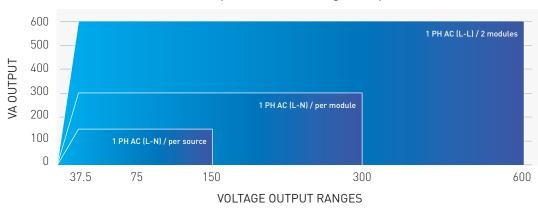
#### 4 x HVA Voltage Modules

Each provides two 150 V sources at 150 VA or one 300 V source at 300 VA with both channels connected in parallel. The **F8810 Convertible Mode** option converts outputs of the HVA Voltage Module into high-VA/low-range current sources.

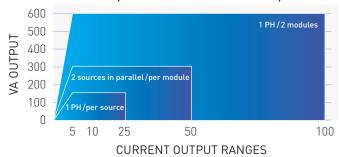
#### 2 x HVA Current Modules



#### Power Output (VA) vs Voltage Output (V)



#### Power Output (VA) vs Current Output (A)



Drive this F8300 with your existing Protection Suite and RTS test procedures. The state-of-the-art digital componentry enables powerful simulations that include the necessary communication functions for testing modern protection schemes including architectures based on the IEC 61850 standard.

This F8300 can be ordered with a wrap-around protective bumper and carrying accessories, or with brackets and hardware for rack-mounting the instrument in 19" racks.

The versatility of F8000-series Power System Simulators like this F8300 model let you easily scale your test capabilities to the requirements presented by your protection systems. Simply connect this F8300 to other F8000-series instruments to expand your use case possibilities.







Logic I/O Module Accessories



Voltage Module Accessories



Current Module Accessories



Worldwide Headquarters
123 Felton Street, Marlborough, MA 01752 USA
tel +1 617 926 4900 | fax +1 617 926 0528
www.doble.com

Specifications are subject to change without notice.

Doble is an ISO 9001 & ISO/IEC 17025 & 17034 Certified Company.

Doble is an ESCO Technologies Company.

PUBLISHED: AUGUST, 2021

# F8300-3 POWER SYSTEM SIMULATOR

Standard configuration of logic, voltage and current modules

F8000-series Power System Simulators are modular instruments configured from a versatile hardware platform that enables numerous chassis and module combinations. The expanded F8300 model is a seven-module instrument that is available in five standard configurations. Each unique configuration provides particular capabilities for a variety of conventional and digital protection testing applications.

**Configuration 3** of the F8300 Power System Simulator includes a Command Module, a 6 - 300 VDC 90 W battery simulator, two Low-Density Logic I/O modules, two High VA Voltage modules, and three High VA Current modules. This F8300 configuration offers simulations required for robust transmission scheme and transformer differential testing.

#### **Command Module**

Displays instrument status information and provides central control from Protection Suite and Doble RTS software. IEC 61850-compliant communication and synchronization functions are hosted and connections to other F8000-series instruments are supported.

#### 2 x Low-Density Logic I/O Module

Each provides four pairs of programmable input/output ports with LED light rings that indicate port assignments and changes in monitored voltage, current and contact states. The optional F8800 DC Metering and Transducer upgrade enables testing of transducers and Class 2 meters.





#### 2 x HVA Voltage Modules

Each provides two 150 V sources at 150 VA or one 300 V source at 300 VA with both channels connected in parallel. The **F8810 Convertible Mode** option converts outputs of the HVA Voltage Module into high-VA/low-range current sources.

#### 3 x HVA Current Modules







Drive this F8300 with your existing Protection Suite and RTS test procedures. The state-of-the-art digital componentry enables powerful simulations that include the necessary communication functions for testing modern protection schemes including architectures based on the IEC 61850 standard.

This F8300 can be ordered with a wrap-around protective bumper and carrying accessories, or with brackets and hardware for rack-mounting the instrument in 19" racks.

The versatility of F8000-series Power System Simulators like this F8300 model let you easily scale your test capabilities to the requirements presented by your protection systems. Simply connect this F8300 to other F8000-series instruments to expand your use case possibilities.









Voltage Module Accessories

Current Module Accessories



# F8300-4 POWER SYSTEM SIMULATOR

Standard configuration of logic, voltage and current modules

F8000-series Power System Simulators are modular instruments configured from a versatile hardware platform that enables numerous chassis and module combinations. The expanded F8300 model is a seven-module instrument that is available in five standard configurations. Each unique configuration provides particular capabilities for a variety of conventional and digital protection testing applications.

**Configuration 4** of the F8300 Power System Simulator includes a Command Module, a 6 - 300 VDC 90 W battery simulator, three Low-Density Logic I/O modules, two High VA Voltage modules, and two High VA Current modules. This F8300 configuration offers simulations required for phase-to-phase transformer protection testing.

#### Command Module

Displays instrument status information and provides central control from Protection Suite and Doble RTS software. IEC 61850-compliant communication and synchronization functions are hosted and connections to other F8000-series instruments are supported.

#### 3 x Low-Density Logic I/O Module

Each provides four pairs of programmable input/output ports with LED light rings that indicate port assignments and changes in monitored voltage, current and contact states. The optional F8800 DC Metering and Transducer upgrade enables testing of transducers and Class 2 meters.



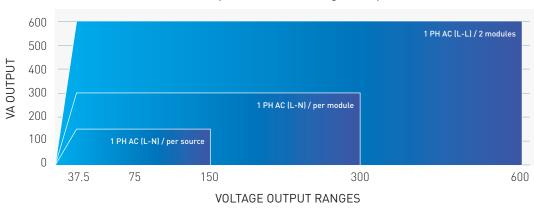
#### 2 x HVA Voltage Modules

Each provides two 150 V sources at 150 VA or one 300 V source at 300 VA with both channels connected in parallel. The **F8810 Convertible Mode** option converts outputs of the HVA Voltage Module into high-VA/low-range current sources.

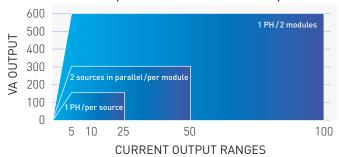
#### 2 x HVA Current Modules



#### Power Output (VA) vs Voltage Output (V)



#### Power Output (VA) vs Current Output (A)



Drive this F8300 with your existing Protection Suite and RTS test procedures. The state-of-the-art digital componentry enables powerful simulations that include the necessary communication functions for testing modern protection schemes including architectures based on the IEC 61850 standard.

This F8300 can be ordered with a wrap-around protective bumper and carrying accessories, or with brackets and hardware for rack-mounting the instrument in 19" racks.

The versatility of F8000-series Power System Simulators like this F8300 model let you easily scale your test capabilities to the requirements presented by your protection systems. Simply connect this F8300 to other F8000-series instruments to expand your use case possibilities.



Instrument and Accessory Bags



Logic I/O Module Accessories



Voltage Module Accessories



Current Module Accessories



Worldwide Headquarters
123 Felton Street, Marlborough, MA 01752 USA
tel +1 617 926 4900 | fax +1 617 926 0528
www.doble.com

# F8300-5 POWER SYSTEM SIMULATOR

Standard configuration of logic, voltage and current modules

F8000-series Power System Simulators are modular instruments configured from a versatile hardware platform that enables numerous chassis and module combinations. The expanded F8300 model is a seven-module instrument that is available in five standard configurations. Each unique configuration provides particular capabilities for a variety of conventional and digital protection testing applications.

**Configuration 5** of the F8300 Power System Simulator includes a Command Module, a 6 - 300 VDC 90 W battery simulator, one Low-Density Logic I/O module, two High VA Voltage modules, and four High VA Current modules. This F8300 configuration offers simulations required for transformer differential and transmission protection testing.

#### Command Module

Displays instrument status information and provides central control from Protection Suite and Doble RTS software. IEC 61850-compliant communication and synchronization functions are hosted and connections to other F8000-series instruments are supported.

#### 1 x Low-Density Logic I/O Module

Provides four pairs of programmable input/output ports with LED light rings that indicate port assignments and changes in monitored voltage, current and contact states. The optional F8800 DC Metering and Transducer upgrade enables testing of transducers and Class 2 meters.



#### 2 x HVA Voltage Modules

Each provides two 150 V sources at 150 VA or one 300 V source at 300 VA with both channels connected in parallel. The **F8810 Convertible Mode** option converts outputs of the HVA Voltage Module into high-VA/low-range current sources.

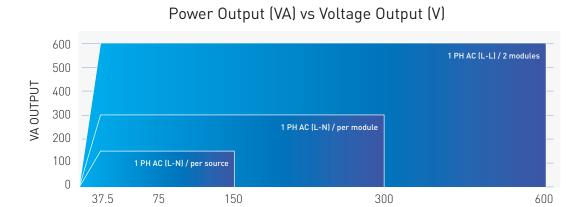
#### 4 x HVA Current Modules



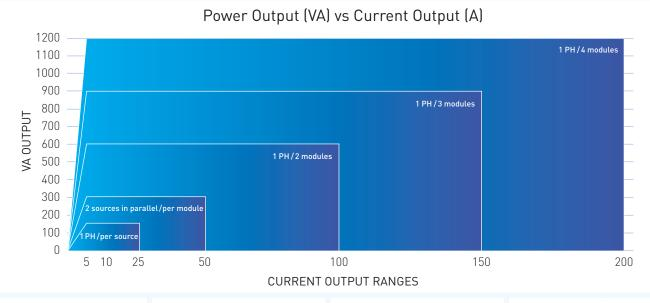
Drive this F8300 with your existing Protection Suite and RTS test procedures. The state-of-the-art digital componentry enables powerful simulations that include the necessary communication functions for testing modern protection schemes including architectures based on the IEC 61850 standard.

This F8300 can be ordered with a wrap-around protective bumper and carrying accessories, or with brackets and hardware for rack-mounting the instrument in 19" racks.

The versatility of F8000-series Power System Simulators like this F8300 model let you easily scale your test capabilities to the requirements presented by your protection systems. Simply connect this F8300 to other F8000-series instruments to expand your use case possibilities.



**VOLTAGE OUTPUT RANGES** 









Logic I/O Module Accessories



Voltage Module Accessories



Current Module Accessories

